

# Getting Started With Common Core Code X (notes)





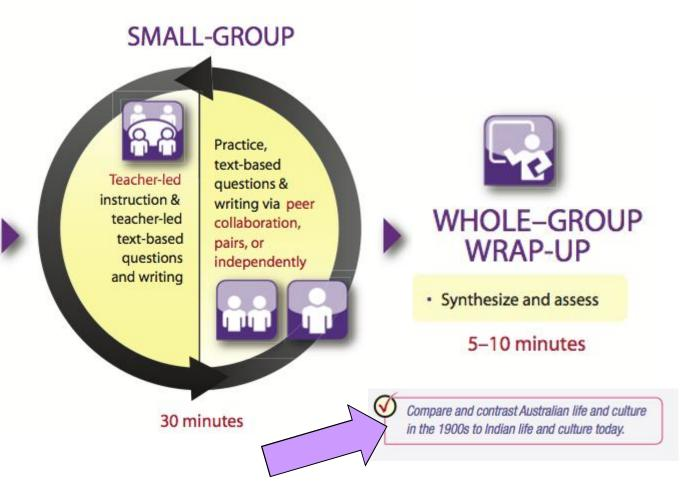


### **Code X Instructional Model**



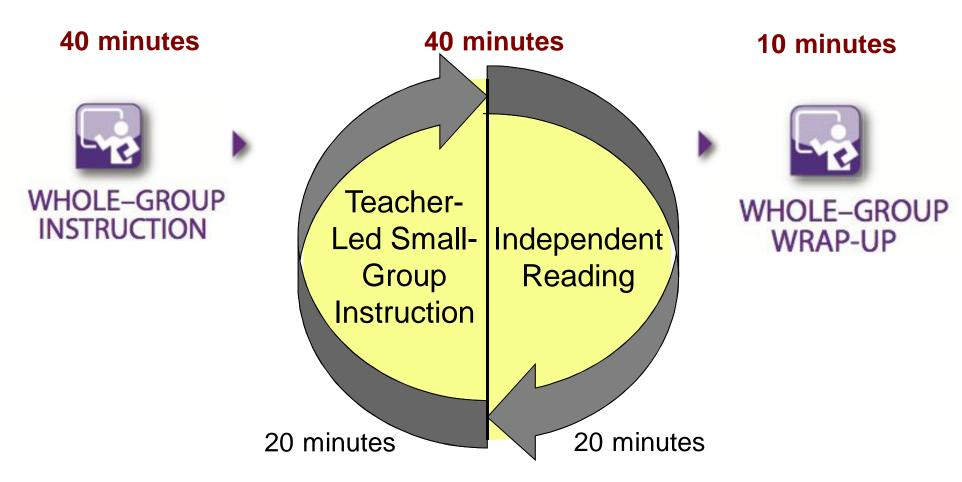
- Teach/Engage
- · First or second read
- Model text-based questions

10-15 minutes





# Sample 90-Minute Literacy Block





# Sample 90-Minute Block Options

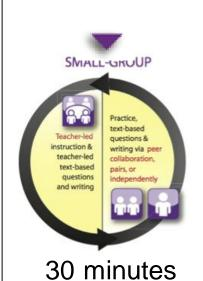
Anchor Text
40 minutes

Literature
40 minutes

Wrap-Up
10 minutes



10 minutes



Option 1
Code X Novel Study

Option 2
Independent Reading

Option 3

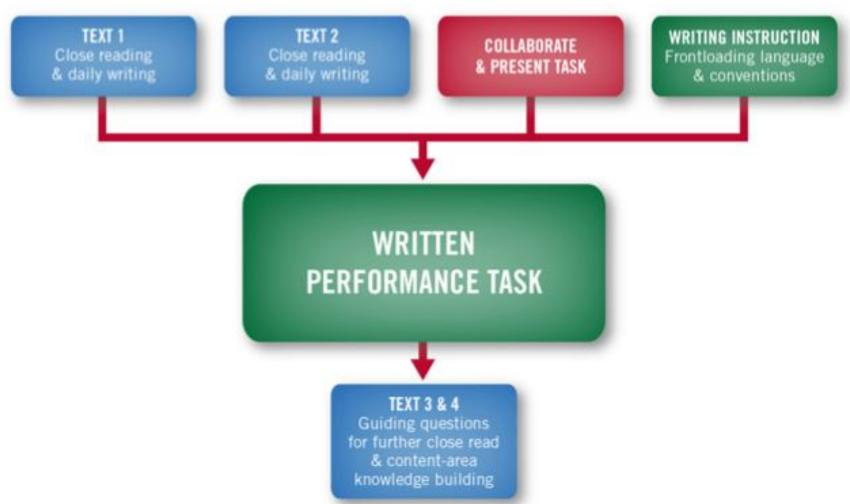
Code X Literature Circles



TM ® & © Scholastic Inc. All rights reserved. 07/01/13.



## Anatomy of a Code X Unit



IG page 25

# Small- and Whole-Group Instruction

Day 1 Introduce Unit and Build Background

Day 2 Pre-Teach Vocabulary for Text 1

🖳 🕝 🔐 🔯 Day 3 First Read of Anchor Text 1

COMMON CORE

(A)

4

■ Days 4-7 Second and Third Read of Anchor Text 1

Day 8 Pre-teach Vocabulary for Text 2

Day 9 First Read of Anchor Text 2

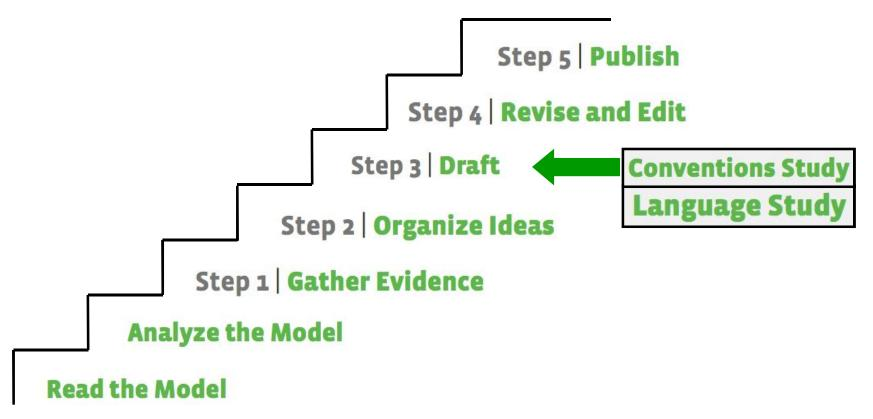
Day 18 Read and Analyze a Model Essay

Days 19-24 Complete Writing Performance Task

Days 25-27 Extended Readings



# Writing Lessons in Code X





# Your First Two Weeks

**Create Your Learning Community** 



# **Getting Started Timeline**

Sign into Code X
Digital

Organize course materials and class sets of books

Discuss goals and expectations

Review student files and identify range of learning needs

Set up a system for frequently used handouts

#### Week 1



## **Getting Started Timeline**

Introduce families to Code X

Introduce

Code X to

students with the tips in your IG

Establish baseline data for Reading and Writing

Preview and discuss a Unit with students

Identify, review, and post classroom procedures

> Begin Teaching Unit 1

### Week 2



# Getting Started With Common Core Code X (notes)

